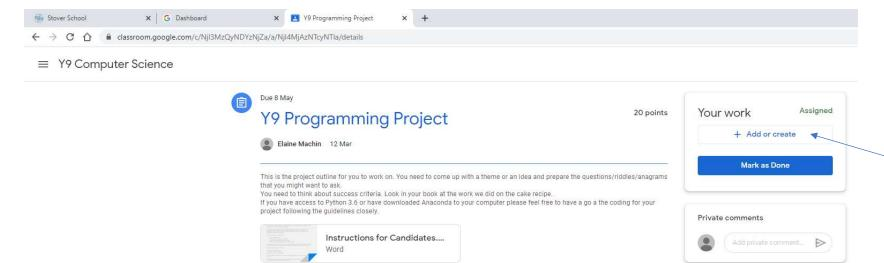


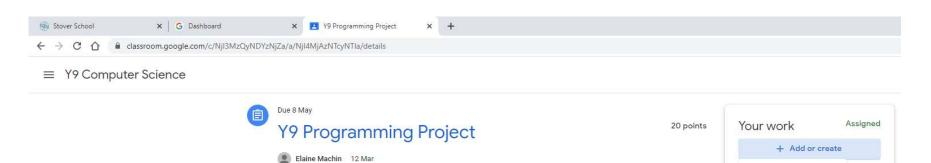
Go into Google Classroom and into your subject.

Open the assignment and click View
Assignment.



Class comments

On the righthand side there is the option to Add/Create



You need to think about success criteria. Look in your book at the work we did on the cake recipe.

Instructions for Candidates....

that you might want to ask.

Class comments

project following the guidelines closely.

Word

This is the project outline for you to work on. You need to come up with a theme or an idea and prepare the questions/riddles/anagrams

If you have access to Python 3.6 or have downloaded Anaconda to your computer please feel free to have a go a the coding for your

Click this and then select Docs from the list that appears.

▲ Google Drive

File

Docs

Slides

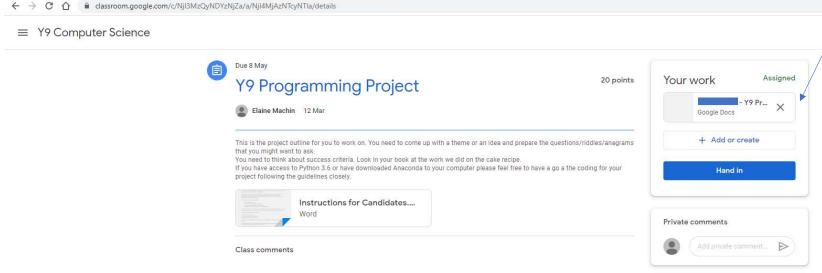
Sheets Drawings Create new

c⇒ Link

B

₩

If you have been asked to create a presentation use slides.



× +

× 29 Programming Project

Stover School

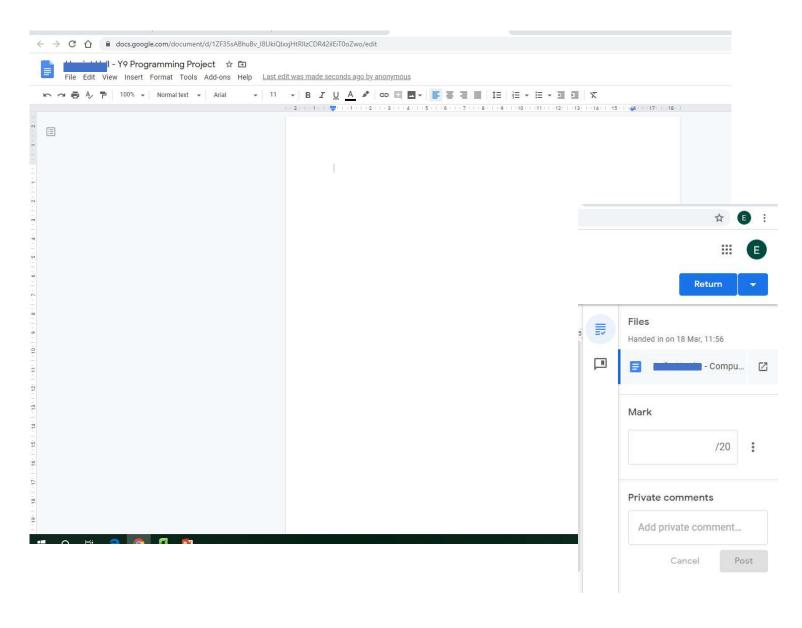
X G Dashboard

This will create a document with your name and the name of the assignment for you to work on. To open this just double click. See next slide for document example.

Hand in

When you have completed the work click the blue button that says Hand In.

Your teacher will then see your work – see next slide



Your teacher will then be able to see your work and give you a mark along with their comments.

This will be returned to you and posted on your stream but only you will be able to see it.